

KITCHEN COLLECTION

ABEYAUSTRALIA

ABEY AUSTRALIA IS AN AUSTRALIAN-BASED FAMILY BUSINESS WITH MORF THAN 60 YEARS' EXPERIENCE. FOR 25 YEARS, ABEY HAS BEEN RECOGNISED AS ONE OF THE LEADERS IN THE AUSTRALIAN KITCHEN AND BATHROOM INDUSTRY, MANUFACTURING AND DISTRIBUTING MORE THAN 3500 PRODUCTS THROUGHOUT AUSTRALASIA.

THE ABEY RANGE FOCUSES ON INNOVATIVE SOLUTIONS, FEFICIENT TECHNOLOGIES AND PRACTICES, AND OUTSTANDING DESIGN, IN RECENT YEARS, ABEY HAS BECOME THE COMPANY OF FIRST-CALL FOR THE BEST FUROPEAN DESIGN AND INNOVATION IN THE AUSTRALASIAN KITCHEN AND BATHROOM MARKET.















IFGFND

SINK INSTALLATION

INSET



LINDER MOUNT MOUNT





STAINLESS STEELBLACK

SCHOCK SINK FINISHES



FILISH





TAP FINISHES









SINK BOWL RADIUS (MM)



























SCHOCK COLLECTION

SCHOCK was established in 1924 and took the world by storm with the creation of the first granite sink, which to this day continues to be manufactured in Germany. The quality German engineered sinkware has been created using state-of-the art composite Nanogranite® materials.

CRISTADUR®

CRISTALITEO

It offers exceptional strength and durability, stain resistance and inert, antibacterial properties. The SCHOCK range includes 90 patents and over 200 sink models, in various colours and finishes. You can expect the material technology to be impact and stain resistant, heat resistant, food safe and also offer a dirt repellent effect. SCHOCK sinks are created to last and to leave the surface free of odour

SCHOCK SIGNUS D200

OVERALL SINK SIZE L1160MM X W500MM

BOWL DEPTH S 170MM | L 195MM MIN CABINET SIZE 800MM

CODE No. D200B MAGMA D200S STONE D200W POLARIS D200BZ BRONZE D200R ROUGE*









* ORDER IN ONLY

SCHOCK SIGNUS D100

OVERALL SINK SIZE L860MM X W500MM

BOWL DEPTH 195MM

MIN CABINET SIZE 400MM

CODE No. D100B MAGMA D100S STONE D100W POLARIS D100BZ BRONZE D100R ROUGE*

















* ORDER IN ONLY

SCHOCK SIGNUS N-100XL

OVERALL SINK SIZE L790MM X W500MM

BOWL DEPTH

MIN CABINET SIZE 900MM



CODE No.

N-100XLB MAGMA N-100XLS STONE N-100XLW POLARIS N-100XLBZ BRONZE







SCHOCK SIGNUS N-100XLY

OVERALL SINK SIZE L790MM X W454MM

BOWL DEPTH 195MM

MIN CABINET SIZE 900MM



CODE No.

CODE No. N100SB MAGMA

CODE No. N120B MAGMA

CODE No. N150B MAGMA

N150S STONE N150W POLARIS

N150BZ BRONZE CRISTADUR®

N120S STONE N120W POLARIS

N120BZ BRONZE

CRISTADUR®

N100SS STONE N100SW POLARIS

N100SBZ BRONZE

CRISTADUR®

N-100XLYB MAGMA N-100XLYS STONE N-100XLYW POLARIS N-100XLYBZ BRONZE





OPTIONAL ACCESSORIES (SEE PG 68) 01 02 63

SCHOCK SOHO N100S

OVERALL SINK SIZE L450MM X W430MM

BOWL DEPTH 200MM

MIN CABINET SIZE







OPTIONAL ACCESSORIES (SEE PG 68) 03 44 01 54



SCHOCK SOHO N120

OVERALL SINK SIZE L550MM X W430MM

BOWL DEPTH 200MM







OPTIONAL ACCESSORIES (SEE PG 68) 01 02 03 44 54 63

SCHOCK SOHO N150

OVERALL SINK SIZE L550MM X W430MM

BOWL DEPTH S 130MM | L 200MM MIN CABINET SIZE

600MM





OPTIONAL ACCESSORIES (SEE PG 68)



SCHOCK HORIZONT N200

OVERALL SINK SIZE L860MM X W500MM

BOWL DEPTH 195MM | 195MM 900MM









SCHOCK HORIZONT N200U

OVERALL SINK SIZE L860MM X W442MM

BOWL DEPTH 195MM | 195MM MIN CABINET SIZE 900MM




CODE No.

N200UB MAGMA N200US STONE N200UW POLARIS N200UBZ BRONZE









SCHOCK WEMBLEY WD200

OVERALL SINK SIZE L1160MM X W510MM

BOWL DEPTH 200MM

MIN CABINET SIZE 800MM

CODE No. WD200MD DIVE WD200MC CLIFF WD200MP PEARL WD200B MAGMA WD200S STONE WD200W POLARIS WD200BZ BRONZE



OPTIONAL ACCESSORIES (SEE PG 68)















SCHOCK WEMBLEY WD100

OVERALL SINK SIZE L860MM X W500MM

BOWL DEPTH 200MM

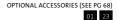
MIN CABINET SIZE 500MM

CODE No.

WD100MD DIVE WD100MC CLIFF WD100MP PEARL WD100B MAGMA WD100S STONE WD100W POLARIS WD100BZ BRONZE











SCHOCK TYPOS TD200

OVERALL SINK SIZE L1160MM X W500MM

BOWL DEPTH 200MM | 200MM MIN CABINET SIZE 800MM



CODE No.
TD200B ONYX
TD200W ALPINA
TD200C CONCRETE
TD200CR CROMA







SCHOCK TYPOS TD100

OVERALL SINK SIZE L860MM X W500MM

BOWL DEPTH 200MM MIN CABINET SIZE 400MM



CODE No.

TD100B ONYX TD100W ALPINA TD100C CONCRETE TD100CR CROMA





OPTIONAL ACCESSORIES (SEE PG 68)
23 01 50 02

SCHOCK TYPOS TN200

OVERALL SINK SIZE L860MM X W500MM

BOWL DEPTH 200MM | 200MM MIN CABINET SIZE 900MM



CODE No.

TN200B ONYX TN200W ALPINA TN200C CONCRETE TN200CR CROMA





OPTIONAL ACCESSORIES (SEE PG 68)





SCHOCK EURO ER100

OVERALL SINK SIZE 435MM ROUND

BOWL DEPTH 200MM MIN CABINET SIZE



CODE No.

ER-100B ONYX

ER-100W ALPINA

ER-100C CONCRETE

ER-100CR CROMA

CRISTALITE

**TERROR OF THE CONTROL O



SCHOCK VIRTUS VN100XL

OVERALL SINK SIZE L838MM X W530MM

BOWL DEPTH 240MM MIN CABINET SIZE 900MM



CODE No.

VN-100XLB ONYX VN-100XLW ALPINA VN-100XLC CONCRETE VN-100XLCR CROMA





OPTIONAL ACCESSORIES (SEE PG 68)

SCHOCK QUADRO QN150

OVERALL SINK SIZE L550MM X W430MM

BOWL DEPTH S130MM | L 200MM MIN CABINET SIZE 600MM

AI PINA

ONYX

CODE No. ON-150B ONYX

CODE No. ON-100B ONYX

CODE No. ON-100SB ONYX

QN-100SW ALPINA QN-100SC CONCRETE

QN-100SCR CROMA

CRISTALITEO*

QN-100W ALPINA QN-100C CONCRETE

ON-100CR CROMA

CRISTALITE()

QN-150W ALPINA

ON-150C CONCRETE ON-150CR CROMA







OPTIONAL ACCESSORIES (SEE PG 68) 03 44 50

SCHOCK OUADRO QN100

OVERALL SINK SIZE L550MM X W430MM

BOWL DEPTH 200MM

MIN CABINET SIZE









SCHOCK OUADRO ON100S

OVERALL SINK SIZE L450MM X W430MM

BOWL DEPTH

200MM

500MM

MIN CABINET SIZE





OPTIONAL ACCESSORIES (SEE PG 68) 03 44 01 50



SCHOCK PREP STATION PD150

OVERALL SINK SIZE L1140MM X W460MM

BOWL DEPTH S140MM | L 231MM



CODE No. PD150B MAGMA PD150S STONE PD150W POLARIS PD150BZ BRONZE

INCLUDED ACCESSORIES





OPTIONAL ACCESSORIES (SEE PG 68)

CHAMBORD COLLECTION

Over the course of history, France has become synonymous with rich culture and strong heritage which is embodied through the spirit of **Chambord**. The desire for beautiful French craftsmanship is expressed through each product, from design to manufacturing and from raw materials to the finished product. Chambord have been using the same techniques, precision and pride since 1896. Bringing their product into your kitchen, you are bringing a piece of history and prestige.

These kitchen sinks are made with ceramic, which is an ideal material for the kitchen. It's easy to clean, insensitive to temperature and effortlessly hygienic. Chambord sinks are statement as well as an object of utility at home in the grandest of kitchens.



NEW

CHAMBORD PHILIPPE II GRANITE

OVERALL SINK SIZE L762MM X W460MM

BOWL DEPTH 250MM



CODE No. PHILLIPE-2WGR



NEW

CHAMBORD PHILIPPE II GRANITE

OVERALL SINK SIZE L762MM X W460MM

BOWL DEPTH 250MM



CODE No. PHILLIPE-2BGR



NEW

CHAMBORD PHILIPPE II FIRECLAY

OVERALL SINK SIZE L762MM X W460MM

BOWL DEPTH 250MM



CODE No. PHILLIPE-2W



NEW

CHAMBORD PHILIPPE II FIRECLAY

OVERALL SINK SIZE L762MM X W460MM

BOWL DEPTH



CODE No. PHILLIPE-2B





CHAMBORD **HENRI-3W**

OVERALL SINK SIZE L997MM X W470MM

BOWL DEPTH 220MM | 220MM



CODE No. HENRI-3W



OPTIONAL ACCESSORIES (SEE PG 68)

CHAMBORD **HENRI-2W**

OVERALL SINK SIZE L795MM X W470MM

BOWL DEPTH 220MM



CODE No. HENRI-2W



OPTIONAL ACCESSORIES (SEE PG 68)

CHAMBORD HENRI-1W

OVERALL SINK SIZE L595MM X W470MM

BOWL DEPTH 220MM



CODE No. HENRI-1W



OPTIONAL ACCESSORIES (SEE PG 68)

CHAMBORD LOUIS-3W

OVERALL SINK SIZE L997MM X W480MM

BOWL DEPTH 220MM | 220MM



CODE No. LOUIS-3W



OPTIONAL ACCESSORIES (SEE PG 68)

CHAMBORD LOUIS-2W

OVERALL SINK SIZE L795MM X W480MM

BOWL DEPTH 220MM



CODE No. LOUIS-2W



OPTIONAL ACCESSORIES (SEE PG 68)

CHAMBORD LOUIS-1W

OVERALL SINK SIZE L595MM X W480MM

BOWL DEPTH 220MM



CODE No. LOUIS-1W



OPTIONAL ACCESSORIES (SEE PG 68)

CHAMBORD CLOTAIRE I*

OVERALL SINK SIZE L595MM X W500MM

BOWL DEPTH



CODE No.



OPTIONAL ACCESSORIES (SEE PG 68)

CHAMBORD CLOTAIRE II*

OVERALL SINK SIZE L800MM X W500MM

BOWL DEPTH 220MM | 220MM



CODE No. CLOTAIRE-2W



OPTIONAL TAPHOLE AVAILABLE

"The spirit of **Chambord** has become synonymous with rich culture and strong heritage."

BARAZZACOLLECTION

Based in Santa Lucia di Piave in Northern Italy, **Barazza** has over 40 years experience in producing sinkware and appliances that give you the freedom to be creative with your cooking space. Synonymous with high performance and advanced design, Barazza will always produce high-quality Stainless Steel worktops, sinks and appliances, all of which are designed and manufactured in Italy.



CODE No. 1X1840I

NEW

BARAZZA **R15**

OVERALL SINK SIZE L220MM X W440MM

BOWL DEPTH

MIN CABINET SIZE



0

NEW

BARAZZA **R15**

OVERALL SINK SIZE L340MM X W440MM

BOWL DEPTH

MIN CABINET SIZE



0

OPTIONAL ACCESSORIES (SEE PG 68)

10 02 41 63

CODE No. 1X3440I

NEW

BARAZZA **R15**

OVERALL SINK SIZE L450MM X W440MM

BOWL DEPTH 195MM MIN CABINET SIZE 500MM







OPTIONAL ACCESSORIES (SEE PG 68)

10 02 41 63

NEW

BARAZZA **R15**

OVERALL SINK SIZE L750MM X W440MM

BOWL DEPTH 195MM MIN CABINET SIZE 800MM





OPTIONAL ACCESSORIES (SEE PG 68)
10 02 41 63

NEW

BARAZZA **R15**

OVERALL SINK SIZE L750MM X W440MM

BOWL DEPTH 195MM MIN CABINET SIZE 800MM



CODE No. 1X842I

CODE No. 1X752IL

1X752IR

CODE No. 1X7040I



OPTIONAL ACCESSORIES (SEE PG 68)
10 02 41 63

NEW

BARAZZA **R15**

OVERALL SINK SIZE L750MM X W440MM

BOWL DEPTH S 140MM | L 200MM MIN CABINET SIZE 800MM





OPTIONAL ACCESSORIES (SEE PG 68)

10 02 41 63



BARAZZA CUBO 400D

OVERALL SINK SIZE L885MM X W455MM

BOWL DEPTH 215MM | 215MM MIN CABINET SIZE 900MM



CODE No. AFS400D





BARAZZA CUBO 170D

OVERALL SINK SIZE L655MM X W455MM

BOWL DEPTH S 170MM | L 215MM MIN CABINET SIZE 700MM



CODE No. AFS170D



OPTIONAL ACCESSORIES (SEE PG 68)
02 11 24 40 41 63

BARAZZA CUBO 500

OVERALL SINK SIZE L555MM X W455MM

BOWL DEPTH 215MM MIN CABINET SIZE



CODE No. AFS500

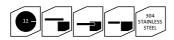


OPTIONAL ACCESSORIES (SEE PG 68)
02 11 24 40 41 63

BARAZZA CUBO 400

OVERALL SINK SIZE L455MM X W455MM

BOWL DEPTH 215MM MIN CABINET SIZE 500MM



CODE No. AFS400





BARAZZA CUBO 340

OVERALL SINK SIZE L395MM X W455MM

BOWL DEPTH 215MM MIN CABINET SIZE 500MM



CODE No. AFS340







BARAZZA **LAB 90**

OVERALL SINK SIZE L860MM X W510MM

BOWL DEPTH 248MM MIN CABINET SIZE 900MM



CODE No. 1LLB90



BARAZZA **LAB 60**

OVERALL SINK SIZE L570MM X W510MM

BOWL DEPTH

MIN CABINET SIZE 600MM



CODE No. 1LLB60



BARAZZA EASY 2

OVERALL SINK SIZE L860MM X W500MM

BOWL DEPTH 215MM | 215MM MIN CABINET SIZE 900MM







BARAZZA **EASY 1**

OVERALL SINK SIZE L860MM X W500MM

BOWL DEPTH 215MM MIN CABINET SIZE





OPTIONAL ACCESSORIES (SEE PG 68)
02 23 40 41

BARAZZA **EASY 200**

OVERALL SINK SIZE L1160MM X W500MM

BOWL DEPTH 215MM | 215MM MIN CABINET SIZE 900MM



CODE No. EASY200L EASY200R

CODE No. EASY2

CODE No. EASY1

NOTE Undia

L Indicates left bowl positioning. R Indicates right bowl positioning.



OPTIONAL ACCESSORIES (SEE PG 68)
02 23 40 41

BARAZZA **EASY 100**

OVERALL SINK SIZE L860MM X W500MM

BOWL DEPTH 215MM MIN CABINET SIZE 500MM CODE No. EASY100L EASY100R

NOTE

L Indicates left bowl positioning. R Indicates right bowl positioning.









BARAZZA MOOD 1LMD91

OVERALL SINK SIZE L860MM X W510MM

BOWL DEPTH 200MM MIN CABINET SIZE



CODE No. 1LMD91L 1LMD91R

NOTE

L Indicates left bowl positioning. R Indicates right bowl positioning.



BARAZZA MOOD 1LMD12

OVERALL SINK SIZE L1160MM X W510MM

BOWL DEPTH 200MM | 200MM MIN CABINET SIZE 900MM CODE No. 1LMD12L 1LMD12R

NOTE

L Indicates left bowl positioning. R Indicates right bowl positioning.







BARAZZA B_FAST 100

OVERALL SINK SIZE L860MM X W500MM

BOWL DEPTH 210MM

MIN CABINET SIZE 400MM



CODE No. BF100L BF100R

NOTE

L Indicates left bowl positioning. R Indicates right bowl positioning.



OPTIONAL ACCESSORIES (SEE PG 68)



BARAZZA B FAST 200

OVERALL SINK SIZE L1160MM X W500MM

BOWL DEPTH 210MM | 210MM MIN CABINET SIZE

CODE No. BF200L

BF200R

NOTE

L Indicates left bowl positioning. R Indicates right bowl positioning.




OPTIONAL ACCESSORIES (SEE PG 68)









ABEYCOLLECTION

Designed and manufactured to the world's highest quality specifications, the **Abey** Kitchen Collection offers inspirational, stylish and timeless products, and brings the latest in design and technology to Australia from around the world.

The Abey range is a result of consistent and on-going product development with a focus on innovation and quality. Part of our offering is the largest range of kitchen sinkware and tapware in Australia.



NEW

ABEY MONTEGO 360

OVERALL SINK SIZE L400MM X W450MM

BOWL DEPTH 210MM MIN CABINET SIZE 500MM



CODE No. MOA360

INCLUDED ACCESSORIES





OPTIONAL ACCESSORIES (SEE PG 68)
62 63 64

NEW

ABEY MONTEGO 360D

OVERALL SINK SIZE L775MM X W450MM

BOWL DEPTH 210MM MIN CABINET SIZE 900MM



CODE No. MOA360D

INCLUDED ACCESSORIES





OPTIONAL ACCESSORIES (SEE PG 68)
62 63 64

NEW

ABEY MONTEGO 420D

OVERALL SINK SIZE L775MM X W450MM

BOWL DEPTH 5 200MM | L220MM MIN CABINET SIZE



CODE No. MOA420D

INCLUDED ACCESSORIES





OPTIONAL ACCESSORIES (SEE PG 68)
62 63 64



ABEY LUCIA 221

OVERALL SINK SIZE L768MM X W440MM

BOWL DEPTH S 160MM | L 210MM MIN CABINET SIZE 800MM













ABEY LUCIA 200*

OVERALL SINK SIZE L723MM X W440MM

BOWL DEPTH 200MM | 200MM MIN CABINET SIZE 800MM



CODE No. INCLUDED LUA200 ACCESSORIES





OPTIONAL ACCESSORIES (SEE PG 68)
02 07 10 32 45 63

ABEY LUCIA 190*

OVERALL SINK SIZE L608MM X W440MM

BOWL DEPTH S 160MM | L 200MM MIN CABINET SIZE 800MM



CODE No. LUA190 INCLUDED ACCESSORIES





OPTIONAL ACCESSORIES (SEE PG 68)
02 07 10 32 45 63

ABEY LUCIA 130

OVERALL SINK SIZE L540MM X W440MM

BOWL DEPTH 210MM MIN CABINET SIZE



CODE No. LUA130 INCLUDED ACCESSORIES







ABEY LUCIA 100

OVERALL SINK SIZE L380MM X W440MM

BOWL DEPTH 200MM

MIN CABINET SIZE 500MM



CODE No. LUA100 INCLUDED ACCESSORIES









UNDERMOUNT

ABEY LAGO 200U*

OVERALL SINK SIZE L840MM X W450MM

BOWL DEPTH 200MM | 200MM MIN CABINET SIZE 900MM





INCLUDED ACCESSORIES

CODE No. LG200U







UNDERMOUNT

ABEY LAGO 180U*

OVERALL SINK SIZE L660MM X W450MM

BOWL DEPTH S 160MM | L 200MM MIN CABINET SIZE









UNDERMOUNT

ABEY LAGO 120U

OVERALL SINK SIZE L480MM X W450MM

BOWL DEPTH 210MM MIN CABINET SIZE





CODE No. LG180U

INCLUDED ACCESSORIES







OPTIONAL ACCESSORIES (SEE PG 68)
02 13 25 26 63

UNDERMOUNT

ABEY LAGO 100U

OVERALL SINK SIZE L430MM X W450MM

BOWL DEPTH 200MM MIN CABINET SIZE 500MM



CODE No. LG100U

INCLUDED ACCESSORIES





OPTIONAL ACCESSORIES (SEE PG 68)
02 13 25 26 63

UNDERMOUNT

ABEY LAGO 80U

OVERALL SINK SIZE L230MM X W430MM

BOWL DEPTH 160MM MIN CABINET SIZE 500MM



CODE No. LG80U

INCLUDED ACCESSORIES





OPTIONAL ACCESSORIES (SEE PG 68)

INSET

ABEY LAGO 200*

OVERALL SINK SIZE L840MM X W450MM

BOWL DEPTH 200MM | 200MM MIN CABINET SIZE 900MM



CODE No. LG200

INCLUDED ACCESSORIES





OPTIONAL ACCESSORIES (SEE PG 68) 02 13 25 26

INSET

ABEY LAGO 180*

OVERALL SINK SIZE L660MM X W450MM

BOWL DEPTH S 160MM | L 200MM

MIN CABINET SIZE 700MM



CODE No. LG180

INCLUDED ACCESSORIES





OPTIONAL ACCESSORIES (SEE PG 68) 02 13 25 26

INSET

ABFY **LAGO 100**

OVERALL SINK SIZE L430MM X W450MM

BOWL DEPTH 200MM

MIN CABINET SIZE 500MM



CODE No. LG100

INCLUDED ACCESSORIES





OPTIONAL ACCESSORIES (SEE PG 68) 02 13 25 26



INSET

ABEY LAGO PLUS 180

OVERALL SINK SIZE L1160MM X W500MM

BOWL DEPTH S 160MM | L 200MM MIN CABINET SIZE



CODE No.

LGP180L (WITH OVERFLOW) LGP180R (WITH OVERFLOW) NOTE

L Indicates left bowl positioning. R Indicates right bowl positioning.











ABEY LAGO PLUS 120

OVERALL SINK SIZE L1020MM X W500MM

BOWL DEPTH 200MM MIN CABINET SIZE 500MM



CODE No.

LGP120L (WITH OVERFLOW)
LGP120R (WITH OVERFLOW)

NOTE

L Indicates left bowl positioning. R Indicates right bowl positioning.

INCLUDED ACCESSORIES







UNDERMOUNT

ABEY NUOUEEN THE DAINTREE*

OVERALL SINK SIZE L794MM X W457MM

BOWL DEPTH 190MM | 190MM MIN CABINET SIZE 900MM



INCLUDED

ACCESSORIES

CODE No.

CODE No.

Q180U

Q200U



OPTIONAL ACCESSORIES (SEE PG 68)
01 08 28 29 63



UNDERMOUNT

ABEY NUQUEEN THE BRISBANE*

OVERALL SINK SIZE L692MM X W458MM

BOWL DEPTH S 180MM | L 200MM MIN CABINET SIZE









OPTIONAL ACCESSORIES (SEE PG 68)
01 08 28 29 63

UNDERMOUNT

ABEY NUQUEEN THE HAWKSBURY

OVERALL SINK SIZE L408MM X W458MM

BOWL DEPTH 200MM MIN CABINET SIZE 500MM



CODE No. O100U INCLUDED ACCESSORIES





OPTIONAL ACCESSORIES (SEE PG 68)
01 08 28 29 63

UNDERMOUNT

ABEY NUQUEEN THE TWEED

OVERALL SINK SIZE L305MM X W456MM

BOWL DEPTH 180MM

MIN CABINET SIZE 400MM



CODE No. Q80U



OPTIONAL ACCESSORIES (SEE PG 68)



INSET

ABEY

NUOUEEN THE DAINTREE*

OVERALL SINK SIZE L796MM X W475MM

BOWL DEPTH 200MM | 200MM MIN CABINET SIZE 900MM



CODE No. Q200 INCLUDED ACCESSORIES





OPTIONAL ACCESSORIES (SEE PG 68)
01 08 28 29

INSET

ABEY

NUQUEEN THE BRISBANE*

OVERALL SINK SIZE L696MM X W475MM

BOWL DEPTH S 180MM | L 200MM MIN CABINET SIZE 800MM



CODE No. INCLUDED Q180 ACCESSORIES





OPTIONAL ACCESSORIES (SEE PG 68)
01 08 28 29

INSET

ABEY NUOUEEN THE HAWKSBURY

OVERALL SINK SIZE L406MM X W466MM

BOWL DEPTH 200MM MIN CABINET SIZE 500MM



CODE No. INCLUDED Q100 ACCESSORIES





OPTIONAL ACCESSORIES (SEE PG 68)

ABEY LUGANO 340DU

OVERALL SINK SIZE L1160MM X W440MM

BOWL DEPTH 190MM | 190MM MIN CABINET SIZE 1200MM



CODE No. ST340DU



OPTIONAL ACCESSORIES (SEE PG 68)
02 07 23 24 40 41

ABEY LUGANO 460DU

OVERALL SINK SIZE L1160MM X W440MM

BOWL DEPTH S 190MM | L 210MM MIN CABINET SIZE 1200MM



CODE No. ST460DU

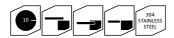


OPTIONAL ACCESSORIES (SEE PG 68)
02 07 23 24 40 41

ABEY LUGANO 460SU

OVERALL SINK SIZE L960MM X W440MM

BOWL DEPTH 210MM MIN CABINET SIZE 1000MM



CODE No. ST460SU



OPTIONAL ACCESSORIES (SEE PG 68)
02 07 23 24 40 41





ABEY PIAZZA PLUS 340D

OVERALL SINK SIZE L723MM X W450MM

BOWL DEPTH 215MM | 215MM MIN CABINET SIZE 800MM





INCLUDED ACCESSORIES





OPTIONAL ACCESSORIES (SEE PG 68)
21 31 43

ABEY PIAZZA PLUS 700

OVERALL SINK SIZE L740MM X W450MM

BOWL DEPTH 215MM MIN CABINET SIZE 800MM





INCLUDED ACCESSORIES







OPTIONAL ACCESSORIES (SEE PG 68)
21 31 43

ABEY PIAZZA PLUS 500

OVERALL SINK SIZE L540MM X W450MM

BOWL DEPTH 215MM MIN CABINET SIZE



CODE No. PZ500 INCLUDED ACCESSORIES







OPTIONAL ACCESSORIES (SEE PG 68)
21 31 43

ABEY PIAZZA PLUS 340

OVERALL SINK SIZE L380MM X W450MM

BOWL DEPTH 215MM MIN CABINET SIZE 500MM



CODE No. PZ340 INCLUDED ACCESSORIES







OPTIONAL ACCESSORIES (SEE PG 68)
21 31 43

ABEY PIAZZA 720

OVERALL SINK SIZE L770MM X W445MM

BOWL DEPTH 200MM MIN CABINET SIZE 900MM



CODE No. INCLUDED CR720 ACCESSORIES





OPTIONAL ACCESSORIES (SEE PG 68)
02 10 24 40 41

ABEY PIAZZA 540

OVERALL SINK SIZE L590MM X W445MM

BOWL DEPTH 200MM MIN CABINET SIZE 700MM



CODE No. INCLUDED ACCESSORIES





OPTIONAL ACCESSORIES (SEE PG 68)
02 10 24 40 41

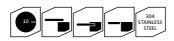
ABEY PIAZZA 500D

OVERALL SINK SIZE L888MM X W445MM

BOWL DEPTH 200MM | 200MM MIN CABINET SIZE 1000MM

CODE No.

CR500D



INCLUDED ACCESSORIES



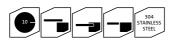


OPTIONAL ACCESSORIES (SEE PG 68)
02 10 24 40 41

ABEY PIAZZA 340D

OVERALL SINK SIZE L758MM X W445MM

BOWL DEPTH 200MM | 200MM MIN CABINET SIZE 800MM



CODE No. INCLUDED
CR340D ACCESSORIES





OPTIONAL ACCESSORIES (SEE PG 68)
02 10 24 40 41 56

ABEY PIAZZA 340

OVERALL SINK SIZE L390MM X W445MM

BOWL DEPTH 200MM MIN CABINET SIZE 500MM



CODE No. INCLUDED CR340 ACCESSORIES









PIAZZA BLACK PEARL

The Piazza Black Pearl has a new finishing process that creates a tough durable surface. Shot peening the stainless steel surface creates a harder more durable surface, that is both scratch-resistant and impact-resitant. The mixed material micro-beads are fired into the stainless steel surface causing plastic deformation and hence compressive stress in the material.

Commonly refered to as PVD, Titanium Oxide Coating is a vapour deposition technique where solid titanium metal is vaporized in a high vacuum environment and deposited on to the sink surface as a pure metal coating. The process transfers the titanium at a molecule level providing an extremely hardwearing coloured layer.

Finally a nano-resin layer of hydrophobic active substance provides long lasting, ultra-thin protection and a durable easy to clean surface effect.



NEW

ABEY PIAZZA BLACK PEARL 340

OVERALL SINK SIZE

BOWL DEPTH

MIN CABINET SIZE



CODE No. CR340B

INCLUDED ACCESSORIES





OPTIONAL ACCESSORIES (SEE PG 68)

NEW

ABEY PIAZZA BLACK PEARL 340D

OVERALL SINK SIZE L758MM X W445MM

BOWL DEPTH


MIN CABINET SIZE 800MM



CODE No. INCLUDED
CR340DB ACCESSORIES







ABEY 316 MARINE GRADE STAINLESS STEEL

NEW

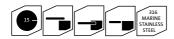
ABEY 316 STAINLESS STEEL ALFRESCO SINK 340

CODE No.

OVERALL SINK SIZE L380MM X W440MM

BOWL DEPTH

MIN CABINET SIZE





OPTIONAL ACCESSORIES (SEE PG 68)

NEW

ABEY 316 STAINLESS STEEL ALFRESCO SINK 540

CODE No. FRA540

OVERALL SINK SIZE L580MM X W440MM

BOWL DEPTH 220MM MIN CABINET SIZE 700MM





OPTIONAL ACCESSORIES (SEE PG 68)
59

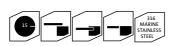
NEW

ABEY 316 STAINLESS STEEL ALFRESCO SINK 700

CODE No. FRA700

OVERALL SINK SIZE L740MM X W440MM

BOWL DEPTH 230MM MIN CABINET SIZE





OPTIONAL ACCESSORIES (SEE PG 68)

NEW

SCHOCK 316 STAINLESS STEEL CONOS PRO

KITCHEN TAP MIXER

CODE No. 528006

5 STAR, 6L/MIN WELS REGISTRATION #T33133



CODE No. 517000 4 STAR, 6.5L/MIN WELS REGISTRATION #T33135 SCHOCK
316 STAINLESS STEEL
LAIOS PULL OUT
KITCHEN
MIXER

CODE No. 517120 5 STAR, 6L/MIN WELS REGISTRATION #T33134

ABEY **EURONOX 100**

OVERALL SINK SIZE L860MM X W500MM

BOWL DEPTH 175MM MIN CABINET SIZE



CODE No. EUA100L EUA100R

NOTE.

L Indicates left bowl positioning. R Indicates right bowl positioning.





ABEY **EURONOX 125**

OVERALL SINK SIZE L1020MM X W500MM

BOWL DEPTH S 125MM | L 175MM MIN CABINET SIZE 600MM



CODE No. EUA125L EUA125R

NOTE. L Indicates left bowl positioning. R Indicates right bowl positioning.





ABEY **EURONOX 180**

OVERALL SINK SIZE L1160MM X W500MM

BOWL DEPTH 175MM | 175MM MIN CABINET SIZE 800MM



CODE No. EUA180L EUA180R

NOTE.

L Indicates left bowl positioning. R Indicates right bowl positioning.





ABEY **ENTRY 100**

OVERALL SINK SIZE L840MM X W480MM


BOWL DEPTH 165MM MIN CABINET SIZE 500MM

CODE No. EN100L EN100R

NOTE.

L Indicates left bowl positioning. R Indicates right bowl positioning.







ABEY **ENTRY 100+**

OVERALL SINK SIZE L840MM X W435MM

BOWL DEPTH 165MM MIN CABINET SIZE 500MM



CODE No. PR100L+ PR100R+

NOTE.

L Indicates left bowl positioning. R Indicates right bowl positioning.





ABEY ENTRY 180

OVERALL SINK SIZE L1080MM X W480MM


BOWL DEPTH 165MM | 165MM MIN CABINET SIZE



CODE No. EN180L EN180R

NOTE. L Indicates left bowl positioning. R Indicates right bowl positioning.





ABEY ENTRY 180

OVERALL SINK SIZE L1080MM X W480MM

BOWL DEPTH 165MM | 165MM MIN CABINET SIZE 700MM



CODE No. EN180L EN180R

NOTE. L Indicates left bowl positioning. R Indicates right

bowl positioning.



OPTIONAL ACCESSORIES (SEE PG 68)



ABEY ENTRY 200

OVERALL SINK SIZE L1140MM X W480MM

BOWL DEPTH 165MM | 165MM MIN CABINET SIZE 800MM

CODE No. EN200L EN200R

NOTE. L Indic

L Indicates left bowl positioning. R Indicates right bowl positioning.



OPTIONAL ACCESSORIES (SEE PG 68)

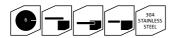




ABEY PREPARATION ISLAND CANALE SLIM PSA900

OVERALL SINK SIZE L874MM X W145MM

BOWL DEPTH 203-217MM MIN CABINET SIZE 1000MM



CODE No. PSA900



ABEY PREPARATION ISLAND CANALE SLIM PSA1200

OVERALL SINK SIZE L1155MM X W145MM

BOWL DEPTH 203-217MM MIN CABINET SIZE 1200MM



CODE No. PSA1200





SCHOCK BAR EURO ER100



CODE No. ER-100B ONYX ER-100W ALPINA ER-100C CONCRETE ER-100CR CROMA

OVERALL SINK SIZE 435MM ROUND

BOWL DEPTH 200MM

MIN CABINET SIZE 500MM



ABEY BAR THE YARRA PR6





CODE No. PR6

OVERALL SINK SIZE 450MM ROUND **BOWL DEPTH** MIN CABINET SIZE 500MM

ABEY BAR BS1



CODE No. BS1

OVERALL SINK SIZE L360MM X W360MM

BOWL DEPTH 160MM

MIN CABINET SIZE 450MM



ABEY BAR BS₂





CODE No. BS2

OVERALL SINK SIZE L370MM X W450MM

BOWL DEPTH 160MM

MIN CABINET SIZE 500MM



ABEY LAUNDRY LT100



CODE No. LT100 LT100B (WITH OVERFLOW)

OVERALL SINK SIZE L390MM X W450MM

BOWL DEPTH

MIN CABINET SIZE



ABEY LAUNDRY LT120



CODE No. LT120 LT120B (WITH OVERFLOW)

OVERALL SINK SIZE L470MM X W450MM

BOWL DEPTH 250MM

MIN CABINET SIZE



ABEY LAUNDRY THE LATROBE LT70



304 STAINLESS 70LTR STEEL

CODE No. LT70

LT70A (WITH BYPASS) LT70B (WITH OVERFLOW) LT70C (WITH BYPASS & OVERFLOW)

OVERALL SINK SIZE L726MM X W500MM

BOWL DEPTH

MIN CABINET SIZE 800MM

260MM

ABEY LAUNDRY THE DOUBLE LEICHARDT LT45D



CODE No.

LT45D (WITH BYPASS) LT45DB (WITH OVERFLOW) LT45DC (WITH BYPASS & OVERFLOW)

OVERALL SINK SIZE L860MM X W510MM

BOWL DEPTH 260MM | 260MM MIN CABINET SIZE





ABEY LAUNDRY THE LODDEN PR45





CODE No.

PR45 PR45A (WITH BYPASS) PR45B (WITH OVERFLOW) PR45C (WITH BYPASS & OVERFLOW)

OVERALL SINK SIZE L600MM X W500MM

BOWL DEPTH

MIN CABINET SIZE 700MM

ABEY LAUNDRY THE LEICHARDT LT45





CODE No.

LT45 LT45A (WITH BYPASS) LT45B (WITH OVERFLOW) LT45C (WITH BYPASS & OVERFLOW)

OVERALL SINK SIZE L509MM X W471MM

BOWL DEPTH

MIN CABINET SIZE

ABEY LAUNDRY THE LEICHARDT LTS45





CODE No.

ITS45 LTS45A (WITH BYPASS) LTS45B (WITH OVERFLOW) LTS45C (WITH BYPASS & OVERFLOW)

OVERALL SINK SIZE L456MM X W522MM

BOWL DEPTH

MIN CABINET SIZE 500MM

ABEY LAUNDRY THE LEICHARDT LTS45UX





CODE No. ITS45UX LTS45UB (WITH OVERFLOW)

OVERALL SINK SIZE L438MM X W489MM

BOWL DEPTH 250MM

MIN CABINET SIZE

SCHOCK LAUNDRY VIRTUS VN100XL



CODE No.

VN-100XLB ONYX VN-100XLW ALPINA VN-100XLC CONCRETE VN-100XLCR CROMA CRISTALITE()

OVERALL SINK SIZE L838MM X W530MM

BOWL DEPTH 240MM

MIN CABINET SIZE 900MM



ABEY LAUNDRY THE HUNTER AL100





CODE No. AL100 AL100A (WITH BYPASS)

OVERALL SINK SIZE L406MM X W466MM

BOWL DEPTH

MIN CABINET SIZE

ABEY PACKAGES

Abey's quality sink packages include our popular sink designs, your choice of kitchen mixer as well as a chopping board and drainer tray.

ABFY LAGO 200U



UNDERMOUNT L840MM X W450MM

ABFY **LAGO 180U**



UNDERMOUNT L660MM X W450MM

LG200UT

Includes sink, cutting board, drainer tray with the standard mixer.

LG200UT2

Includes sink, cutting board, drainer tray with the gooseneck pull out mixer

LG200UT5

OR

Includes sink, cutting board, drainer tray with the square neck mixer



Includes sink, cutting board, drainer tray with the standard mixer.

LG180UT2

Includes sink, cutting board, drainer trav with the gooseneck pull out mixer.

LG180UT5

Includes sink, cutting board, drainer tray with the square neck mixer.











ABFY NUQUEEN 200U



UNDERMOUNT L794MM X W457MM

ABFY **NUQUEEN 180U**



UNDERMOUNT L692MM X W458MM

O200UT

Includes sink, cutting board, drainer tray with the standard mixer.

O200UT2

Includes sink, cutting board, drainer tray with the gooseneck pull out mixer.

O200UT5

Includes sink, cutting board, drainer tray with the square neck mixer.





O180UT

Includes sink, cutting board, drainer tray with the standard mixer.

O180UT2

Includes sink, cutting board, drainer tray with the gooseneck pull out mixer.

Q180UT5

Includes sink, cutting board, drainer tray with the square neck mixer.







ABEY LAGO 200



INSET L840MM X W450MM

ABEY LAGO 180



INSET L660MM X W450MM

LG200T

Includes sink, cutting board, drainer tray with the standard mixer.

LG200T2

Includes sink, cutting board, drainer tray with the gooseneck pull out mixer.

LG200T5

Includes sink, cutting board, drainer tray with the square neck mixer.



LG180T

Includes sink, cutting board, drainer tray with the standard mixer.

LG180T2

Includes sink, cutting board, drainer tray with the gooseneck pull out mixer.

LG180T5

Includes sink, cutting board, drainer tray with the square neck mixer.













INSET L796MM X W475MM

ABEY **NUQUEEN 180**



INSET L696MM X W475MM

O200T

Includes sink, cutting board, drainer tray with the standard mixer.

O200T2

Includes sink, cutting board, drainer tray with the gooseneck pull out mixer

neck mixer. OR

O200T5



board, drainer tray

with the square

Includes sink, cutting

Includes sink, cutting board, drainer tray with the standard mixer.

O180T

Q180T2

Includes sink, cutting board, drainer tray with the gooseneck pull out mixer.

O180T5

Includes sink, cutting board, drainer tray with the square neck mixer.















ABEY PACKAGES

ABFY **LUCIA 190**



INSET, FLUSHMOUNT OR UNDERMOUNT L608MM X W440MM

LUA190T

Includes sink, cutting board, drainer tray with pin lever mixer

LUA190T2

Includes sink, cutting board, drainer tray with goose neck pull out mixer

LUA190T5

Includes sink, cutting board, drainer tray with square neck mixer











ABFY LUCIA 200



INSET, FLUSHMOUNT OR UNDERMOUNT L723MM X W440MM

LUA200T

Includes sink, cutting board, drainer tray with pin lever mixer

LUA200T2

Includes sink, cutting board, drainer tray with goose neck pull out mixer

LUA200T5

Includes sink, cutting board, drainer tray with square neck mixer













CHAMBORD **CLOTAIRE-1W**



UNDERMOUNT L595MM X W500MM

INSET OR



CLOTAIRE-1WT

Includes sink and Palais mixer in Chrome



CLOTAIRE-1WTBN

Includes sink and Palais mixer in Brushed Nickel



CLOTAIRE-1WTBR

Includes sink and Palais mixer in Bronze



CHAMBORD **CLOTAIRE-2W**



INSET OR UNDERMOUNT L800MM X W500MM

CLOTAIRE-2WT

Includes sink and mixer in Chrome

CLOTAIRE-2WTBN

Includes sink and mixer in Brushed Nickel

CLOTAIRE-2WTBR

Includes sink and mixer in Bronze



OR



OR



SCHOCK TYPOS TD100



INSET L860MM X W500MM

SCHOCK TYPOS TD200



INSET L1160MM X W500MM

TD100TB
Includes sink and ISA mixer in Onyx



TD100TCR Includes sink and ISA mixer in Croma

TD200TB Includes sink and ISA mixer in Onyx



TD200TCR
Includes sink and
ISA mixer in Croma



TD100TC

Includes sink and ISA mixer in Concrete



TD100TW
Includes sink and
R ISA mixer in White





TD200TW
Includes sink and
OR ISA mixer in White



SCHOCK TYPOS TN200



INSET OR UNDERMOUNT L860MMXW500MM

TN100TB

Includes sink and ISA mixer in Onyx



TN100TCR

Includes sink and ISA mixer in Croma



TN100TC

Includes sink and ISA mixer in Concrete



TN100TW

Includes sink and ISA mixer in White

ABEY PACKAGES

ABEY ALFRESCO 340



INSET, FLUSHMOUNT OR UNDERMOUNT L380MM X W440MM

INSET, FLUSHMOUNT

ABEY ALFRESCO 540



INSET, FLUSHMOUNT OR UNDERMOUNT L580MM X W440MM

FRA340T Includes Sink, Drainer Tray with 316 Stainless Steel Mixer

FRA340T2 Includes Sink, Drainer Tray with 316 Stainless Steel Pull Out Mixer



1



FRA540T FRA540T2 Includes Sink, Includes Sink

Includes Sink,
Drainer Tray with 316
Stainless Steel Mixer
Out Mixer
Includes Sink,
Drainer Tray with 316
Stainless Steel Pull
Out Mixer



OR





ABEY ALFRESCO 700



INSET, FLUSHMOUNT OR UNDERMOUNT L740MM X W440MM

FRA700T

Includes Sink, Drainer Tray with 316 Stainless Steel Mixer


FRA700T2

Includes Sink, Drainer Tray with 316 Stainless Steel Pull Out Mixer



R





GESSICOLLECTION

As a genuine Italian company, **Gessi** focuses on uncompromising craftsmanship, and a new style of living with designs that are to be experienced, not just admired. Everything Gessi creates, and every process involved in the creation, considers the environment in which we live in and the environment in which the product resides. This is one of the many reasons Gessi is actively sought after by architects, interior designers and creatives for not only their work space, but also their private residences, hotels and even yachts. Gessi is committed to designing innovatively using state-of-the-art technology, while also having a low environmental impact. They excel at creating sharp design and finishes, while using the highest quality material and meticulous Italian workmanship.





CODE No.

BRUSHED

CODE No.

16774 CHROME

60051 CHROME

60051BN BRUSHED NICKEL

NEW

GESSI OFFICINE PULL OUT KITCHEN MIXER

5 STAR FLOW RATE 5.0/L MIN WELS REGISTRATION #T32122







60053 CHROME 60053BN BRUSHED NICKEL 60053B BLACK/BRUSHED NICKEL 60053BMB BLACK METAL BRUSHED 60053COB COPPER BRUSHED



NEW

CHROME

GESSI OFFICINE KITCHEN MIXER

4 STAR FLOW RATE 7.0/L MIN WELS REGISTRATION #T32110 MADE IN ITALY

NICKEL

BLACK BRUSHED

NICKEL



GESSI JUST **PULL OUT**

KITCHEN MIXER

5 STAR FLOW RATE 6.0/L MIN WELS REGISTRATION #T31036 MADE IN ITALY



CODE No

CODE No

20577 CHROME 20577BN BRUSHED NICKEL



GESSI JUST **PULL OUT** COLOUR MIXER

5 STAR FLOW RATE 5.0/L MIN WELS REGISTRATION #T28824 MADE IN ITALY



GFSSI

OUADRO

CODE No 20587 CHROME 20587BN BRUSHED NICKEL



GFSSI OXYGENE HI-TECH PULL OUT

DUAL SPRAY MIXER

5 STAR FLOW RATE 5.0/L MIN WELS REGISTRATION #T30965 MADE IN ITALY



CODE NO 00950 CHROME



HI-TECH PULL OUT **DUAL SPRAY** MIXER

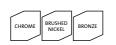
5 STAR FLOW RATE 5.0/L MIN WELS REGISTRATION #T30964 MADE IN ITALY





GESSI ROMANCE KITCHEN MIXFR

4 STAR FLOW RATE 7.5/I MIN WELS REGISTRATION #T30053 MADE IN ITALY



CODE No

08744 CHROME 08744BN BRUSHED NICKEL 08744BR BRONZE





GESSI **OXYGENE PULL OUT KITCHEN** MIXER

4 STAR FLOW RATE 6.5/L MIN WELS REGISTRATION #T09381 MADE IN ITALY



CODE No. 13193 CHROME 13193BN BRUSHED NICKEL



GESSI **OXYGENE PULL OUT KITCHEN** MIXER

5 STAR FLOW RATE 6.0/L MIN WELS REGISTRATION #T25408 MADE IN ITALY

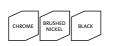


CODE No. 20573 CHROME 20573BN BRUSHED NICKEL



GESSI EMPORIO KITCHEN MIXER

4 STAR FLOW RATE 7.0/L MIN WELS REGISTRATION #T32105 MADE IN ITALY



CODE No. 17175 CHROME 17175BN BRUSHED NICKEL

17175B BLACK



GESSI EMPORIO PULL OUT DUAL SPRAY KITCHEN MIXER

5 STAR FLOW RATE 5.0/L MIN WELS REGISTRATION #T32118 MADE IN ITALY



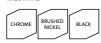
CODE No.

17177 CHROME 17177BN BRUSHED NICKEL 17177B BLACK SPOUT



GESSI **EMPORIO** CONCEALED **PULL OUT** KITCHEN MIXER

5 STAR FLOW RATE 6.0/L MIN WELS REGISTRATION #T30088 MADE IN ITALY



CODE No 17153 CHROMF 17153BN BRUSHED NICKEL 17153B BLACK



GESSI **EMPORIO PULL OUT KITCHEN** MIXER

4 STAR FLOW RATE 7.5/L MIN WELS REGISTRATION #T24574 MADE IN ITALY



CODE No. 29811 CHROME 29811BN BRUSHED NICKEL



GESSI EMPORIO KITCHEN MIXER

5 STAR FLOW RATE 6.0/L MIN WELS REGISTRATION #T25439 MADE IN ITALY



CODE No

17072 CHROME 17072BN BRUSHED NICKEL



GESSI **EMPORIO PULL OUT** KITCHEN MIXER

4 STAR FLOW RATE 7.5/L MIN WELS REGISTRATION #T25575 MADE IN ITALY



CODE No. 17073 CHROME 17073BN BRUSHED NICKEL



GESSI EMPORIO KITCHEN MIXER

4 STAR FLOW RATE 7.5/L MIN WELS REGISTRATION #T25426





CODE No. 17051 CHROME

17051BN BRUSHED NICKEL 17051W WHITE SPOUT 17051B BLACK SPOUT



GESSI EMPORIO PULL OUT KITCHEN MIXER

5 STAR FLOW RATE 6.0/L MIN WELS REGISTRATION #T25477



MADE IN ITALY

RRUSHED NICKEL

WHITE BLACK

CODE No. 17053 CHROME 17053BN BRUSHED NICKEL 17053W WHITE SPOUT 17053B BLACK SPOUT



GESSI EMPORIO PULL OUT (DUAL SPRAY) KITCHEN MIXER

5 STAR FLOW RATE 6.0/L MIN WELS REGISTRATION #T31062 MADE IN ITALY



BLACK

CODE No

37064 CHROME 37064BN BRUSHED NICKEL 37064W WHITE SPOUT 37064B BLACK SPOUT



GESSI EMPORIO PULL OUT DUAL FUNCTION SPRAY KITCHEN MIXER

5 STAR FLOW RATE 6.0/L MIN WELS REGISTRATION #T30051 MADE IN ITALY



CODE No.

23543 CHROME 23543BN BRUSHED NICKEL



ARMANDOVICARIOCOLLECTION

Located in Gozzano, Italy, **Armando Vicario** are renowned for their modern design and high-quality kitchen tapware. Their products have been selling for over 40 years, and have consistently used professionalism, experience and constant engagement to produce high-quality taps for a modern design and reliable "Made in Italy" mark. Sleek, simple and stylish — the Armando Vicario range displays European elegance that is designed to last and to impress.

Their well-articulated product range starts from modern single lever mixers in a young and functional design, to the most classic old time pieces.











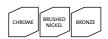






ARMANDO VICARIO SINGLE LEVER KITCHEN MIXER

4 STAR FLOW RATE 7.5/L MIN
WELS REGISTRATION #T25595
FINISHES WELS REGISTRATION #T25595(V)
MADE IN ITALY



CODE No. 2050C CHROME 2050BN BRUSHED NICKEL 2050BR BRONZE



ARMANDO VICARIO PROVINCIAL PALAIS

4 STAR FLOW RATE 7.5/L MIN CHROME WELS REGISTRATION #T25199 FINISHES WELS REGISTRATION #T25199(V) MADE IN ITALY

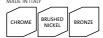


CODE No.
PALAIS CHROME
PALAIS-BN BRUSHED NICKEL
PALAIS-BR BRONZE



ARMANDO VICARIO PROVINCIAL EXPOSED BREECH SET

3 STAR FLOW RATE 9.0/L MIN
WELS REGISTRATION #T26558
FINISHES WELS REGISTRATION #T26558(V)
MADE IN ITALY



CODE No. 400160 CHROME 400160BN BRUSHED NICKEL 400160BR BRONZE



NEW

ARMANDO VICARIO PROVINCIAL SINGLE LEVER KITCHEN MIXER WITH PULL OUT

5 STAR FLOW RATE, 6.0L/MIN
CHROME WELS REGISTRATION #T31039
FINISHES WELS REGISTRATION #T31039(V)
MADE IN ITALY



BRUSHED NICKEL

CODE No. 400674 CHROME 400674BR BRONZE 400674BN BRUSHED NICKEL



NEW

ARMANDO VICARIO PROVINCIAL MIXER WITH SPRAY

5 STAR FLOW RATE 5.0/L MIN CHROME WELS REGISTRATION #T32658 FINISHES WELS REGISTRATION #T32658(V) MADE IN ITALY



CODE No. 400073 CHROME 400073BN BRUSHED NICKEL 400073BR BRONZE



GARETHASHTON COLLECTION

Gareth Ashton captures the essence of global design. Its range is built on the latest technologies, practices and solutions in the industry to ensure their customer a pleasurable kitchen experience with modern tapware. Using their unique heritage of innovation, Gareth Ashton continues to bring contemporary style into the homes and spaces of Australia. Today, Gareth Ashton offers not only kitchen tapware solutions, but also a complete bathroom look with toilets, basins, baths, showers and accessories.

They use a contemporary design of minimalism, sleek lines and a combination of organic and angular shapes — Gareth Ashton is, and always will be, a perfect addition to any modern kitchen space.















GARETH ASHTON LUCIA 3K5 (SPRING COIL PULL DOWN)

5 STAR FLOW RATE 5.0/L MIN WELS REGISTRATION #T17044





GARETH CODE No. **ASHTON LUCIA GOOSE** SIDELEVER MIXER **3K6 PULL OUT**

SK6 CHROME 3K6-B BLACK 3K6-BB BRUSHED BRASS 3K6-BN BRUSHED NICKEL 3K6-GM GIIN MFTAI

4 STAR FLOW RATE 6.5L/MIN WELS REGISTRATION #T31037 FINISHES WELS REGISTRATION #T31037(V)



GARETH ASHTON LUCIA SK5 (PULL OUT SPRAY)

5 STAR FLOW RATE 6.0/L MIN WELS REGISTRATION #T25835





GARETH ASHTON CONIC 5K1 C (LED)

5 STAR FLOW RATE 6.0/L MIN WELS REGISTRATION #T25317





GARETH ASHTON CONIC 5K2 (CONCEALED PULL OUT)

5 STAR FLOW RATE 6.0/L MIN WELS REGISTRATION #T26148







GARETH ASHTON CONIC 5K1

4 STAR FLOW RATE 7.5/L MIN WELS REGISTRATION #T25318



CODE No. 5K1 CHROME



ABEY MALIBU P

4 STAR FLOW RATE 7.0/L MIN WELS REGISTRATION #T25890



CODE No. MALIBUP CHROME



ABEY **MIXMASTER**

3 STAR FLOW RATE 8.0/L MIN WELS REGISTRATION #T17036







ABEY MALIBU Q

4 STAR FLOW RATE 7.0/L MIN WELS REGISTRATION #T25889



CODE No. MALIBUQ CHROME



ABEY MIXMASTER (PULL OUT SPRAY)

4 STAR FLOW RATE 6.5/L MIN WELS REGISTRATION #T17145



CODE No. MPOSM CHROME



ABEY DISABLED MIXER

3 STAR FLOW RATE 8.0/L MIN WELS REGISTRATION #T17036(V)



CODE No. MK2-D CHROME



ABEY MIXMASTER 35

CODE No. MK1 CHROME

4 STAR FLOW RATE 7.5/L MIN WELS REGISTRATION #T17035








ACCESSORIES





AQCB

BAMBOO CUTTING BOARD



CBB386S CUTTING BOARD



CBB368 LARGE BAMBOO CUTTING BOARD



629371RG TRIM KIT ROSE GOLD



629371BN TRIM KIT BRUSHED NICKEL



629373RG TRIM KIT ROSE GOLD



629373BN TRIM KIT BRUSHED NICKEL



629018 EASY CARE CLEANING KIT



629019 EASY CARE BRIGHTENER (SUITABLE FOR WHITE SINKS)



629309RG/629309BN TRIM KIT ROSE GOLD/BRUSHED NICKEL



629320RG/629320BN TRIM KIT ROSE GOLD/BRUSHED NICKEL



DG1 DRAIN GRID



DTA18-316 ALFRESCO DRAIN TRAY



629099 PRO CARE SET (SUITABLE FOR CRISTADUR SINKS)



CBB328 BAMBOO CUTTING BOARD



CNA-3-845 UNIVERSAL CONCERTINA



COA-53 STAINLESS STEEL COLANDER



VICTORIA

Abey Head Office

57-81 Abev Rd

Cobblebank

Ph: 03 9747 7777

Selection Gallery

22E Earrage Ct

Albert Park

Ph: 03 8696 4000

NEW SOUTH WALES

Selection Gallery

1F Danks S

Waterloc

Ph: 02 8572 8500

OUEENSLAND

Office

33–35 Blue Eagle Dr

Meadowbrool

Ph: 07 3440 5500

Selection Gallery

94 Petrie Tce

Brisbane

Ph: 07 3369 4777

NORTHERN TERRITORY

Ph: 1800 809 143

SOUTH AUSTRALIA

Ph: 1800 809 143

TASMANIA

Ph: 1800 809 143

WESTERN AUSTRALIA

Selection Gallery

12 Sundercombe St

Ochorna Parl

Ph: 08 9208 4500

SEPTEMBER 2019



The information within this Kitchen Collection is current as of September 2019. For up-to-date information, please visit abey.com.au. Abey recommends sink cut outs to only be undertaken with the actual physical product as a guide.

INFORMATION ABEY

Abey's Selection Galleries specialise in showcasing the latest trends and designs from Italy. With a large range on offer, you can create a Kitchen that is tailored to your taste whilst displaying the latest in European styling. With a qualified design team to assist you, immerse yourself in the selection process at one of our galleries today.